TechBrief



CO₂ Removal— Comparison of Liqui-Cel[®] Membrane Contactors to Forced Draft Degasifiers

Liqui-Cel Membrane Contactors have been used for over 10 years and they are clearly proven in the field. In effort to help further educate customers on the benefits of Liqui-Cel Membrane Contactors over conventional forced draft degasifiers for CO2 removal, we have prepared the following technical comparison.

The table below lists the system design requirements that must be thought through at the beginning of the project. You will see that the Liqui-Cel System has fewer restraints.

Design Requirements

Forced Draft	Liqui-Cel [®] Contactors		
Influent water flow rate	Influent water flow rate		
Influent CO2	Influent CO2		
Influent water temp.	Influent water temp.		
Influent water pH	Influent water pH		
CO2 Outlet	CO2 Outlet		
Influent suspended solids	Not applicable		
Physical site limitations	Not applicable		
Seismic Zone	Not applicable		
Wind Loading	Not applicable		
Sump retention	Not applicable		

System Size and Placement

The size of a Liqui-Cel Contactor is comparable to a reverse osmosis (RO) membrane, which makes it possible to design your RO unit and easily accommodate your degassing system in the same system skid/frame. This is impossible when using a forced draft tower. The advantages here are saving space and lowering installation costs. Additionally, no special foundation is needed for your Liqui-Cel System. These points are very important to consider when comparing a Liqui-Cel system to a forced draft tower because the foundation, support structure, and installation of a tower can be a big expense.



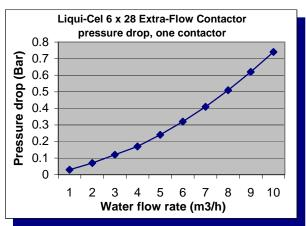
6 x 28 Inch Contactor

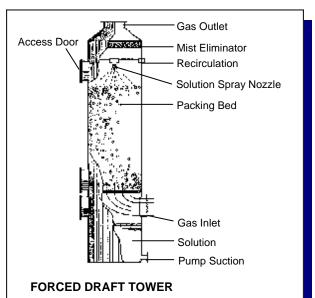
Foot print comparison 20 m3/hr (89gpm) system: Forced Draft: 2' ft x 20' ft high 2 Liqui-Cel Contactors on skid with pump: 3'x 2' x 5' ft high

System Pressure Drop

Because the pressure drop in the Liqui-Cel Contactors is so small compared to a forced draft tower, you have a huge benefit of sending your RO permeate water through the Liqui-Cel System and then directly into the storage tank. Similarly, RO permeate can be sent directly through the Liqui-Cel System then through the ion exchange, mixed bed, or EDI and into the storage tank without the need to re-pump. This represents a big cost savings that must be taken into consideration when comparing a Liqui-Cel Contactor system to a forced draft tower.

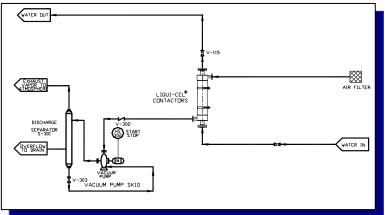
The following graph shows the pressure drop for one 6x28 Liqui-Cel Contactor.







Tech Brief



System Configuration

The Liqui-Cel system configuration is so simple that the only requirement is to connect your water line and either a liquid ring vacuum pump or a regenerative air blower. You can see the simplicity of the system by reviewing the sample P&ID's above.

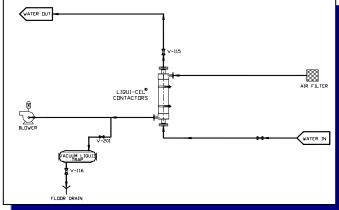
Cleaner System

When using a forced draft tower, high purity RO effluent water comes in direct contact with air, which has the potential of adding particles and dissolving other substances like organic matter into your water.

Liqui-Cel Membrane Contactors, however, use Celgard[®] microporous hollow fiber membrane, which separates the gas phase from the liquid phase. Gas transfer occurs through a 0.03 micron pore making it virtually impossible to re-contaminate the high purity water. This high standard of purity has allowed Liqui-Cel Membrane Contactors to become the degas technology of choice in the pharmaceutical, power and semiconductor industries.

System Performance

The table to the right is meant to give you an understanding of system performance. You can see the CO_2 removal percentage at different water flow rates.



These calculations are based on 20° C water temperature. For a large systems we would recommend multiple 6-inch contactors in parallel or we would suggest moving up to our 10 x 28 INDUSTRIAL Contactor.

Flow rate (m ³ /h)	CO2 removal %	6 x 28 units	Vacuum pump capacity	Vacuum level (mmHg)
2	90	1	15 m3/h	125
5	97	2	34 m3/h	250
10	94	2	65 m3/h	250

To estimate the remaining amount of CO2 in the water, you can multiply your inlet CO2 in ppm by (1-% removal). For example, if the CO2 inlet is 100 ppm at a flow rate of 5 m³/h, you would have $100^{*}(1-0.97) = 3$ ppm CO2 left in the water. As an added benefit, the contactors are non selective to gasses and they will also remove any dissolved oxygen in the water that could negatively impact your process.

In summary, Liqui-Cel Contactors are clean, small, modular, efficient, and proven in the field. We hope you agree that Liqui-Cel contactors are the best choice for your CO_2 removal application. Please call us to learn more or to let us size your specific system. You can also visit our website at www.liqui-cel.com for more information.

This product is to be used only by persons familiar with its use. It must be maintained within the stated limitations. All sales are subject to Seller's terms and conditions. Purchaser assumes all responsibility for the suitability and fitness for use as well as for the protection of the environment and for health and safety involving this product. Seller reserves the right to modify this document without prior notice. Check with your representative to verify the latest update. To the best of our knowledge, the information contained herein is accurate. However, neither Seller nor any of its affiliates assumes any liability whatsoever for the accuracy or completeness of the information contained herein. Determination of the suitability of any material and infringement of any third party rights, including patent, trademark, or copyright rights, are the sole responsibility of the user. Users of any substance should satisfy themselves by independent investigation nor license to use any information that conflicts with any patent, trademark or copyright of Seller or others. Please read our Operating Manuals carefully before installing and using these modules.

THE INFORMATION CONTAINED HEREIN AND SELLER'S PRODUCTS ARE PROVIDED "AS IS" WITHOUT WARRANTY OF ANY KIND, EITHER EXPRESSED OR IMPLIED, INCLUDING, BUT NOT LIMITED TO, THE IMPLIED WARRANTIES OF MERCHANTABILITY, FITNESS FOR ANY PARTICULAR PURPOSE OR USE, OR NON-INFRINCEMENT OF INTELLECTUAL PROPERTY. IN NO EVENT SHALL SELLER BE LIABLE FOR ANY SPECIAL, INCIDENTAL, INDIRECT, OR CONSEQUENTIAL DAMAGES OF ANY KIND, OR ANY DAMAGES WHATSOEVER RESULTING FROM THE USE OF INFORMATION CONTAINED HEREIN AND SELLER'S PRODUCTS.

Liqui-Cel, SuperPhobic, MiniModule, and MicroModule, are registered trademarks of Membrana-Charlotte, A Division of Celgard, LLC.

Copyright © 2010 Membrana - Charlotte All rights reserved (TB37 Rev1_10-05)

Membrana – Charlotte A Division of Celgard, LLC 13800 South Lakes Drive Charlotte, North Carolina 28273 USA Phone: (704) 587 8888 Fax: (704) 587 8585
 Membrana GmbH

 Oehder Strasse 28

 42289 Wuppertal

 Germany

 Phone: +49 202 6099 - 658

 Phone: +49 6126 2260 - 41

 Fax: +49 202 6099 - 750

Japan Office Shinjuku Mitsui Building, 27F 1-1, Nishishinjuku 2-chome Shinjuku-ku, Tokyo 163-0427 Japan Phone: 81 3 5324 3361 Fax: 81 3 5324 3369



www.liqui-cel.com

A POLYPORE Company